



BLOWDOWN EXPANSION AND COOLING UNIT BEX

DESCRIPTION AND OPERATION

The Adca blowdown and cooling units are used in the modern boiler houses to cool hot waste water and steam boiler blowdown before to discharge into a pit or drain. The waste water is discharged into the unit which is at atmospheric pressure and the cooling water enters via a control valve controlled by a thermostat, mixing with the hot water.

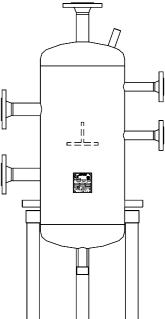
If flash steam can not be recovered or discharged to atmosphere an additional condensing water spray system (optional) can be supplied. This one is fitted in the top of the unit and can be controlled directly either by another thermostat or the same command used for the automatic blowdown valve control.

MAIN FEATURES

Prevents thermal pollution Overflow with siphon breaker Easy to install Reduces the flow of flash steam.



OPTIONS:	Stainless steel construction. Complete system including all the necessary equipments (stop and check valves, thermostats, exhaust head, etc) Manifold with several inlets for multi-boiler installations. Manhole or handhole for inspection.	
USE: AVAILABLE	Boiler blowdown and hot waste water.	
MODELS:	BEX30, 40, 50, 60 and 80.	
CONNECTIONS:	Female screwed. Flanged EN 1092-1 PN16 or ANSI. Different connections on request.	ני רו
CONSTRUCTION:	Carbon steel or stainless steel under request.	ŀ
INSTALLATION:	Vertical installation. Final dimensions and connections according to the supplied drawing. The inlet of blowdown tank is always higher than the boiler discharge valves. Therefore, the connecting pipe should have provisions made at a low point to drain the boiler.	



VALSTEAM ADCA





DIMENSIONS										
Model	A	В	d1	d2	d3	d4	d5 *	d6	d7	WEIGHT Kgs
BEX30	1245	312	40	40	40	25	25	G1"	G1/2"	**
BEX40	1275	355	50	50	50	25	25	G1"	G1/2"	**
BEX50	1430	455	80	50	80	25	25	G1"	G1/2"	**
BEX60	1930	455	100	65	100	25	25	G1"	G1/2"	**
BEX80	2260	550	150	100	150	40	40	G11/2"	G1/2"	**

*Optional ; ** Weight to be confirmed .

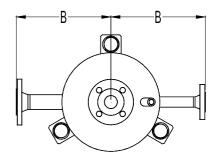
SELECTION TABLE					
Hot water flow rate kgs/h	300	600	1500	3000	5000
Model	BEX30	BEX40	BEX50	BEX60	BEX80

d3 (DN)

LIMITING CONDITIONS				
PS - Maximum Allow able Pressure	0,5 bar			
TS - Maximum Allow able Temperature 120 °C				

Minimum operating temp.: -10°C. Design code: AD-Merkblatt Other conditions and CE marking on request.

CONNECTIONS				
POS.	DESIGNATION	Rating		
d1	Drain outlet	PN16		
d2	Blowdown inlet	PN16		
d3	Venting outlet	PN16		
d4	Cooling water inlet	PN16		
d5	Flash steam cooling water	PN16		
d6	Drain	PN16		
d7	Thermostat/thermometer connections	PN16		

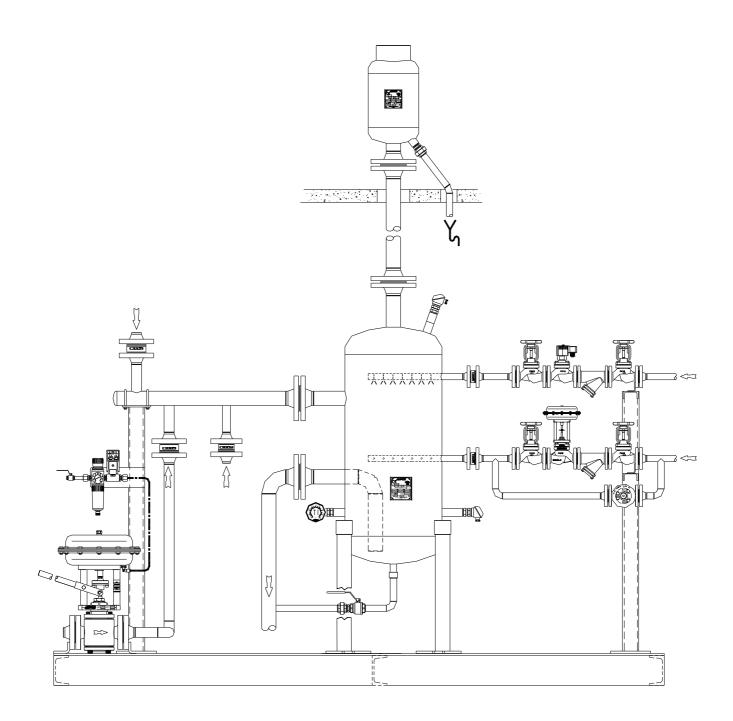


VALSTEAM ADCA





TYPICAL INSTALLATION



In case of order or inquiry please refer the required item numbers (see assembling drawing ADBEX.01.2839)

