# Mueller<sup>®</sup> Super Centurion 250<sup>™</sup> Fire Hydrant

Designed for efficient flow and outstanding, long-term reliability



# Mueller<sup>®</sup> Super Centurion 250<sup>™</sup> Fire Hydrant...250 psig rating, high flow, dependable long-term performance, 10-year limited warranty.

Performance and longevity are the real tests of a fire hydrant. Superior flow characteristics, 250 psig rating, easy operation and maintenance and life extending features are among the benefits of installing the Mueller<sup>®</sup> Super Centurion 250<sup>™</sup> 3-Way Fire Hydrant. Plus, it's made in our U.S.A. plant that is ISO 9001 certified, and backed by a 10-year limited warranty on materials and workmanship.

- Epoxy coatings inside and out, top to bottom to resist the ravages of time and the environment. Upper section enamel topcoat has superior UV resistance for extended gloss and color retention.
- 250 psig working pressure; 500 psig test pressure.
- Reliable safety coupling and flange design reduces traffic damage. Convenient replacement kit available.
- Efficient hydraulic design provides maximum flow.
- Threaded-in hose and pumper nozzles are field replaceable.
- Automatic, forced oil lubrication each time it's operated and anti-friction washers ease operation.
- Reversible main valve provides a convenient replacement 'in-place' if ever needed.
- Main valve is easily removed from the bonnet flange or ground line flange.




Fully conforms to AWWA C502
Underwriters Laboratories Listed
Factory Mutual Approved





**Dry-top design**, with unique, self-oiling system, provides automatic, positive lubrication for easy operation, even after years of service. Lubricant is forced over all stem threads and bearing surfaces



in the operating mechanism each time the hydrant is operated. Dual O-ring seals prevent lubricant loss during shipping, storage or installation and keep water away from stem threads and bearing surfaces when the hydrant is in use. An antifriction washer and automatic lubrication of the thrust collar add to easy operation.

**Hose and pumper nozzles** are threaded-in for easy field replacement if damaged, or for changeover to different thread style. A special



locking method makes installation simple and secure. The nozzles can be faced in any direction by loosening the safety flange bolts and rotating the upper barrel assembly.

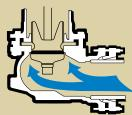
Improved safety flange and stainless steel

**stem coupling** perform more predictably to protect the main connection from traffic induced damage and minimize damage to the hydrant. If struck by a vehicle, the safety flange breaks away below the ground flange area and the safety stem coupling *pulls* 



*apart*. No loose pieces can fall into the lower barrel where they could affect main valve or drain operation. The high strength stainless steel safety coupling resists corrosion and assures a tight connection between the stem sections during normal hydrant operation. Upon traffic impact, the coupling tears away, leaving the lower stem below ground level where it cannot be depressed by a vehicle tire, and the main valve remains closed. Service is restored quickly and easily without excavation by replacing the safety flange and coupling using a convenient repair kit.

**Reversible, compressiontype main valve** closes with water pressure for positive sealing. Double drain valves are force flushed each time the hydrant is operated and provide drainage of the



barrel. A special wrench allows removal of the main valve and seat ring from either bonnet or ground level flange. The main valve is made of durable rubber which provides a long service life, yet is reversible, providing a convenient spare in place.

Shoe is designed for maximum flow and easy connection with its smooth transitional contours,



extended neck and integral anti-rotation pads, allowing use of standard tee-head bolts. Large blocking pads and two strapping lugs allow secure installation (lugs not provided on flanged connections). Epoxy coats the shoe inside and out, including the drain ring housing, lower main valve plate and its retaining nut.

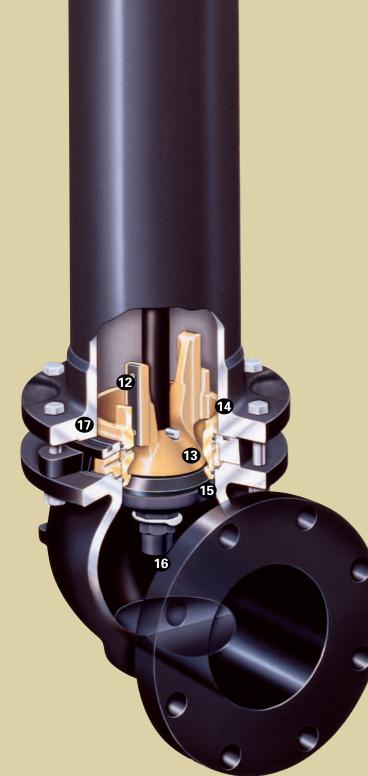
This provides excellent resistance to corrosion, deposits, chemicals, electrical currents, and physical impact.

**O-ring sealed flanges** at the bonnet, ground line and shoe simplify maintenance by eliminating gasket adhesion at these points, making disassembly easier. The O-rings are easier than flat gaskets to position during reassembly, and provide superior pressure handling.

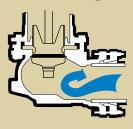


- Ð 6 D 9 Ð
- 1 Hold-down nut features integral weather seal. Prevents unauthorized removal of hold-down nut or bronze operating nut. Resilient wiper seal prevents water entry and protects from freezing; material resistant to sunlight deterioration. O-ring provides second level seal.
- **2** Anti-friction washer helps assure easy operation over life of hydrant.
- **3 Oil filler plug** permits visual check of oil level. Allows addition of oil without removing bonnet.
- **4 Sealed oil reservoir** O-ring sealed to prevent leakage. Lubricant is forced over stem threads and bearing surfaces each time hydrant is operated.
- **5 Dual O-ring seals** seal in lubricant; seal out water.
- 6 Field-replaceable hose and pumper nozzles — O-ring sealed; threaded in place and retained by stainless steel locks; optional Mueller<sup>--</sup> storz-style pumper nozzle available.
- **7 Full flow openings** large, smooth radius hose and pumper openings reduce friction loss.
- 8 Heavy-duty, non-kinking chains special chain loop permits free turning of cap.
- **9** Stainless steel safety stem coupling provides a tight, corrosion resistant connection during normal operation. If vehicle hits hydrant, coupling pulls free without breaking into pieces, preventing stem or main valve damage. Designed so a tire cannot depress stem and open main valve.
- **10 Zinc-plated bolts and nuts** protect against corrosion.
- **11 Safety flange** breaks cleanly to help prevent barrel damage, but strong enough to withstand normal handling. Allows economical repair, adding of extension section, rotation or changing of upper barrel without excavation.

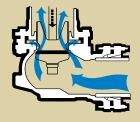
**250 psig working pressure rating** – compatible with today's trend toward higher pressure system components.



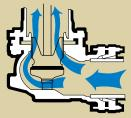
Main valve operation



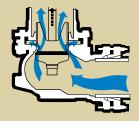
**Closed** — main valve held closed by operating nut and water pressure; barrel is dry.



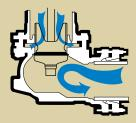
**Opening** — water pressure force-flushes double drain valves and drain openings; establishes drainage field around hydrant.



**Fully open** — main valve guides seal drain valves closed.



**Closing** — water pressure again forceflushes drain valves.



**Fully closed** — drain valves are open to allow drainage of barrel.

- **12 Drain valve facings** specially designed, long-life plastic facings provide effective sealing.
- **13 Bronze upper valve plate** conical design reduces turbulence.
- 14 Bronze seat ring threaded into bronze drain ring and O-ring sealed. Can be removed or installed from above ground. Double drain valves force-flush drain openings to keep them open for effective barrel drainage. Bronze drain valves are integral parts of main valve assembly.
- **15 Reversible, compression-type main valve** closes with pressure for positive seal. Rubber material has long service life, yet is reversible, providing a convenient spare in place.
- 16 Cap nut retains main valve. Sealed by cap nut gasket to prevent corrosion of stem threads. Locked in place by a stainless steel lock washer. Epoxy coated to resist corrosion.
- **17 O-ring flange seals** superior pressure handling, easier disassembly and maintenance.

**Contoured shoe** — designed for maximum flow. Extended neck and anti-rotation pads accommodate standard tee-head bolts. Also available with 250/HS<sup>™</sup> 'high security' or AquaGrip<sup>®</sup> 'integral restraint' feature.

**Coatings inside and out resist ravages of the environment**— All iron surfaces inside and out are coated with two-part epoxy to resist corrosion and provide a firm base for exterior paints. Upper barrel polyurethane enamel over-coat resists fading and provides extended gloss retention.

## Mueller<sup>®</sup> Centurion<sup>®</sup> Fire Hydrant

#### 250 psig working pressure - 500 psig test pressure

A-421 4-1/2" three-way 2 hose nozzles and 1 pumper nozzle A-423 5-1/4" three-way 2 hose nozzles and 1 pumper nozzle

#### 250 psig working pressure - 500 psig test pressure (Many of the same features as the Centurion 250<sup>™</sup> hydrant)

· ·				
A-420	4-1/2"	two-way	2 hose nozzles	
A-422	5-1/4"	two-way	2 hose nozzles	
	4-1/2"	2	1 pumper nozzle	
A-425	5-1/4"	two-way	2 pumper nozzles	

#### Mueller<sup>®</sup> Storz-style Pumper Nozzle option –

- Designed, made and warranted by Mueller Co.
- Available for 5" pumper nozzles, allows quick, quarter-turn • connection of hose.
- Does away with cross threading, alignment and • leakage problems.

#### 4-way with monitor elbow —

- Monitor style eliminates a possible leak path with separate monitor nozzle attachment.
- All parts interchangeable with Mueller Super Centurion 250 hydrant.
- 250 psi working pressure; 500 psi test pressure.
- Full flow 4-way openings: 4" monitor elbow, one 4-1/2"

### pumper nozzle, two 2-1/2" hose nozzles. Sizes and types of inlet connections

Size of	250/HS™ MJ†	Aqua-Grip™		Mech.	D-150 Mech.	
Hydrant	High Security	System IPS/DIPS	Flanged*	Joint	Joint	Slip-On
4-1/2"	6"	6" **	4", 6"	4", 6", 8"	4", 6"	6"
5-1/4"	6"	6"**	4", 6"	4", 6", 8"	4", 6"	6"

(Auxiliary gate valves with flanged outlet and choice of inlet can be attached to hydrant with flanged inlet.) †Includes integral, passive check valve with standard MJ connection.

\*Available with vertical or horizontal inlet.

\*\*Two styles available: IPS (PVC, PE, steel) or DIPS (DI, PVC, PE). Also as a vertical inlet shoe and available Aqua-Grip elbow.

#### Mueller accessories

A-359-00 seat wrench universal fit; used to remove main valve and seat ring from bonnet level or ground line. Wrench self-centers on barrel flanges.

#### A-311 operating wrench -

operates nozzle caps, pinand lug-type hose couplings. hydrant operating and hold-down nuts.

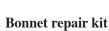
#### Ordering hydrants, accessories, or repair kits

For complete ordering information refer to the Mueller Water Distribution Products Catalog (available on-line).



#### Hydrant repair kits

Having everything you need in a convenient kit helps make routine maintenance easier and periodic hydrant upgrading simpler. Kits are available for five different hydrant sections. Specific kits include:



Weather seal. Hold-down nut O-ring. Bonnet O-ring. Anti-friction washer. Stem O-rings. Bonnet flange O-ring and gasket.<sup>†</sup> Hydrant lubricating oil.

#### **A Safety flange repair kit**

Stem coupling. Safety flange. Flange gasket. Hydrant lubricating oil. Replacement bolts and nuts. Bonnet flange O-ring and gasket.<sup>†</sup>

### **Extension** kit

Extension barrel. Extension stem. Flange. 8 bolts and nuts. Flange O-ring and gasket.<sup>†</sup> Hydrant lubricating oil. Stem coupling and hardware. Bonnet flange O-ring and gasket.<sup>†</sup>

### A Main valve kit

Top seat O-rings. Lower valve plate.<sup>††</sup> Bottom seat O-rings. Cap nut seal. Main valve.\*\* Lock washer. Bronze seat ring.

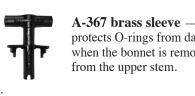
## 5 Shoe repair kit

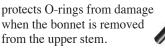
Drain valve facings. Cap nut seal. Top seat O-ring. Main valve.<sup>††</sup> Lower valve plate.<sup>††</sup> Lock washer. Bottom seat O-ring. Shoe nuts and bolts. Drain valve facing screws. Drain ring housing O-ring and gasket. Hydrant lubricating oil.

†Kit includes both O-ring and gasket to accommodate either 250 psig or 200 psig style hydrants. ††Reversible style main valve and lower valve plate - must be used together when replacing non-reversible style parts.









#### A-51 hydrant lubricating

all-weather oil exactly fills oil reservoir.



### **oil** - 10.5 oz. can of

